

UNIVERSITY OF MIAMI

CENTER for COMPUTATIONAL SCIENCE



SubX Multi-Model Predictability and Prediction Experiment

UNIVERSITY OF MIAMI

ROSENSTIEL SCHOOL of MARINE & ATMOSPHERIC SCIENCE



Who is the SubX Team?

CORE TEAM

Ben Kirtman
Kathy Pegion
Tim DelSole
Michael Tippett
Andy Robertson
Michael Bell
Robert Burgman
Jon Gottschalck
Dan Collins
Emerson LaJoie
Hai Lin

NCEP-CFSv2

Dan Collins
Jon Gottschalck
Emerson Lajoie
Emily Becker

NCEP-GEFS

Yuejian Zhu Wei Ll

NASA-GEOS5

Deepthi Achuthavarier Randy Koster Len Marshak

ECCC-GEM

Hai Lin Bertrand Denis

Navy-ESM

Neil Barton Joe Metzger

NCAR-CCSM4

Ben Kirtman Duguong Min Kathy Pegion Rong Fu

ESRL-FIM

Shan Sun Stan Benjamin Ben Green

SubX≠**NMME**

- NMME Sub-Seasonal Experiment
 - High Frequency NMME Output
- NMME Sub-Seasonal Forecast System Exploratory Workshop
 - Recommendations/Experimental Protocol
- SubX Protocol Real-Time July 7, 2017
 - Re-Forecast and Forecast Data Available Mid-August 2017
 - Re-Forecast Deterministic Assessment

SubX Protocol

- Prediction System Details up to Provider
- Real-time and Retrospective Systems Identical
 - Ensemble Generation Issues
- Reforecast Forecast Period: 1999-2017
- At Least 3 Ensemble Members
- Minimum Length 32 Days
- Real-time Forecast Made Available to CPC Through NCO Every Wednesday by 5pm of Every week
- Data on Uniform 1x1 Grid

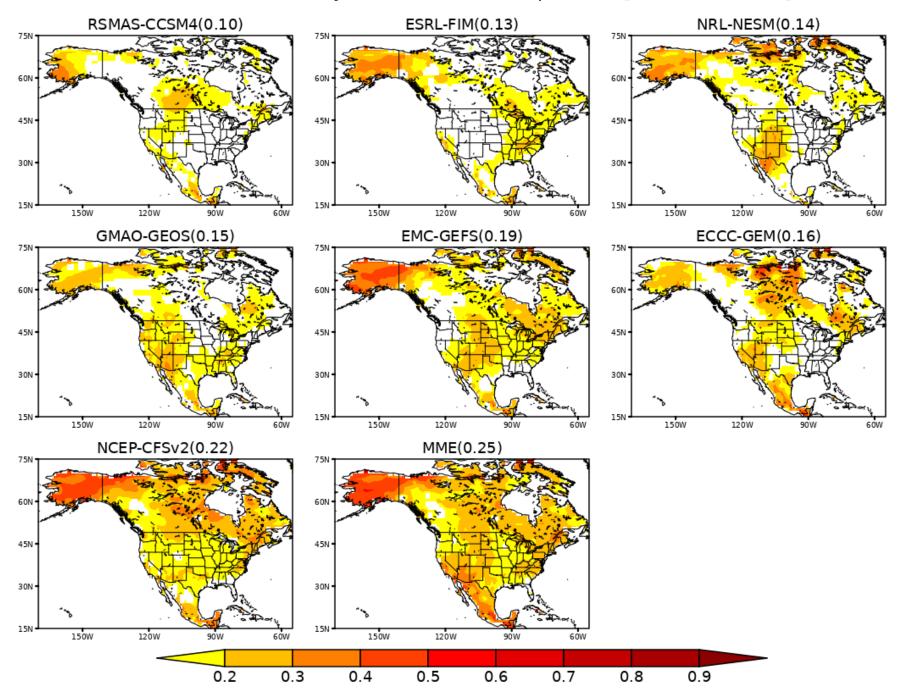
Current Data Holdings (Last updated: Feb 14, 2018)

Re-Forecasts

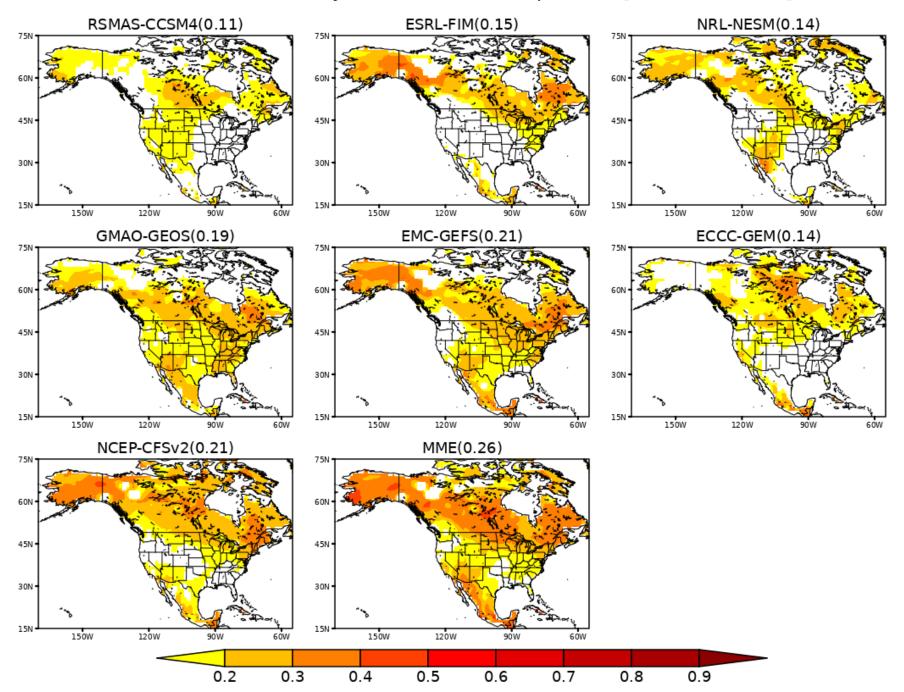
Model	Ens Members	Init Interval	P1	P2 Climo	Years	Jan	Feb	Mar	Apr	May	Jun	Jul	Aug	Sep	Oct	Nov	Dec
ECCC-GEM	4	7-days	©	©	1995-2014	©							©	©	C	C	©
EMC-GEFS	11	7-days	\mathbf{C}	©	1999-2016	C	C	C	C	C	©	C	C	C	C	C	⊗
ESRL-FIM	4	7-days	\mathbf{C}	©	1999-2016	C	C	C	C	C	©	C	C	C	C	C	⊗
GMAO-GEOS	4	5-days	\mathbf{C}		1999-2015	C	C	C	C	C	C	C	C	C	C	E	©
NRL-NESM	1	4 inits every 7-days	\mathbf{C}	©	1999-2016	©	C	C	©	©	©	©	©	©	©	C	€
RSMAS-CCSM4	3	7-days	\mathbf{C}		1999-2016	C	C	C	C	C	©	C	©	©	C	C	©
NCEP-CFSv2	4	1-days	tas,pr		1999-2016	C	C	S	C	C	€	C	©	C	C	C	⊗

- ECCC-GEM produces re-forecasts "on the fly"
- Some groups have provided both P1 & P2 data, others only P1
- Database constantly updated as new data comes available

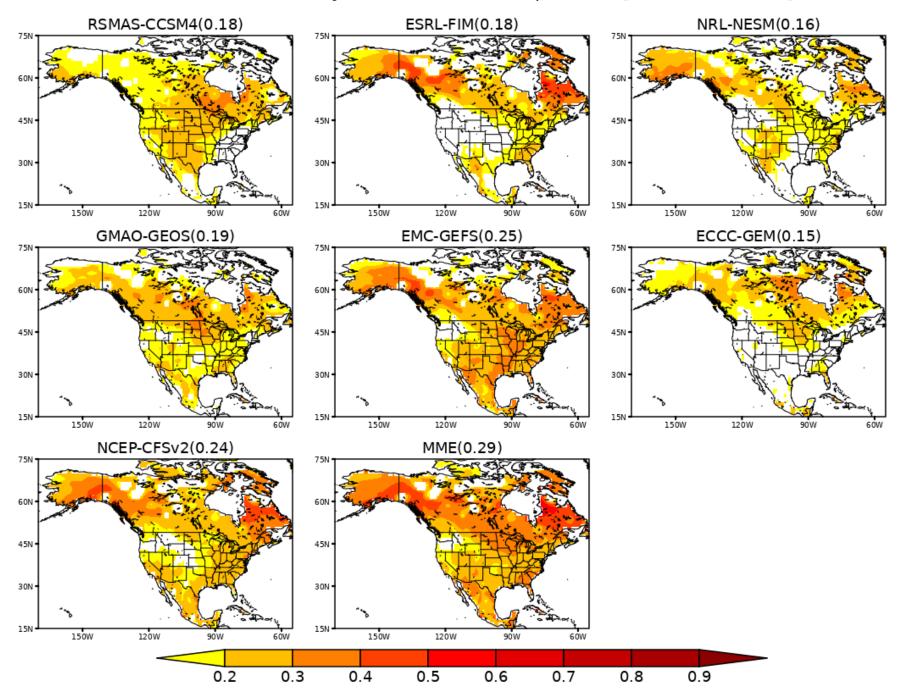
SubX Week 3 Anomaly Correlation 2m Temperature [ASO 1999-2014]



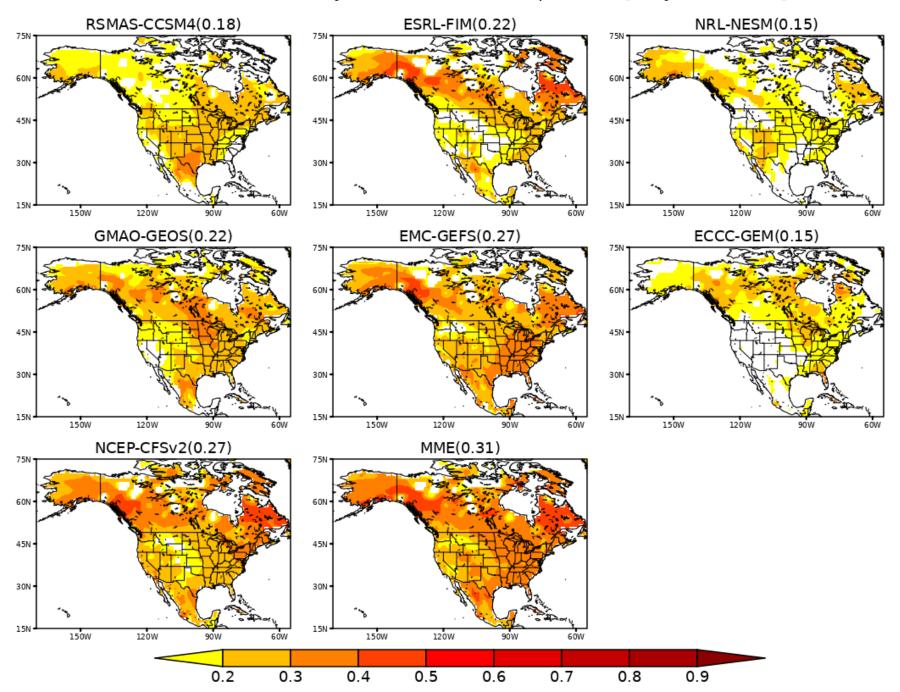
SubX Week 3 Anomaly Correlation 2m Temperature [SON 1999-2014]



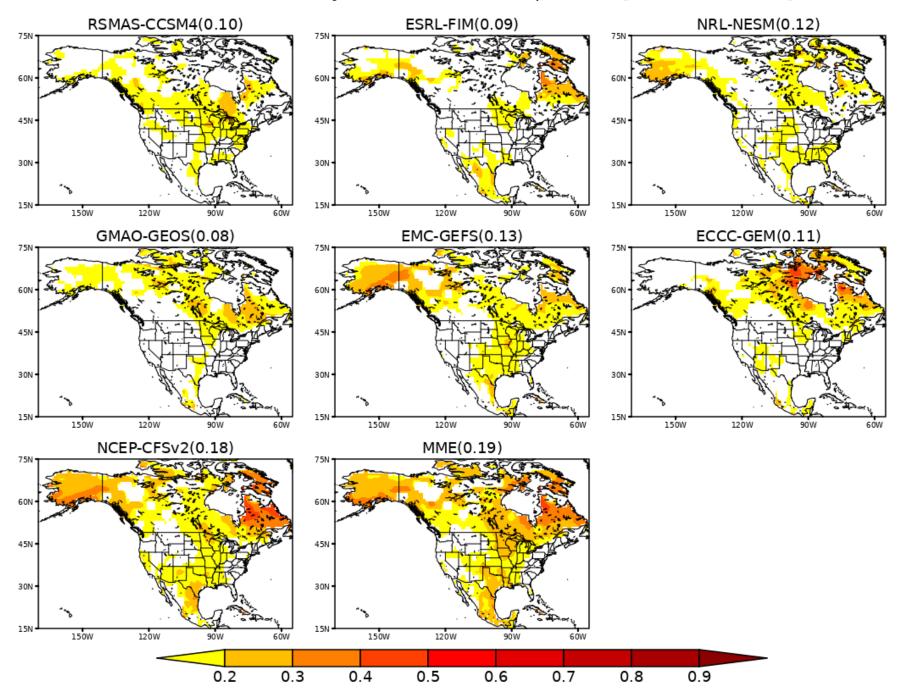
SubX Week 3 Anomaly Correlation 2m Temperature [OND 1999-2014]



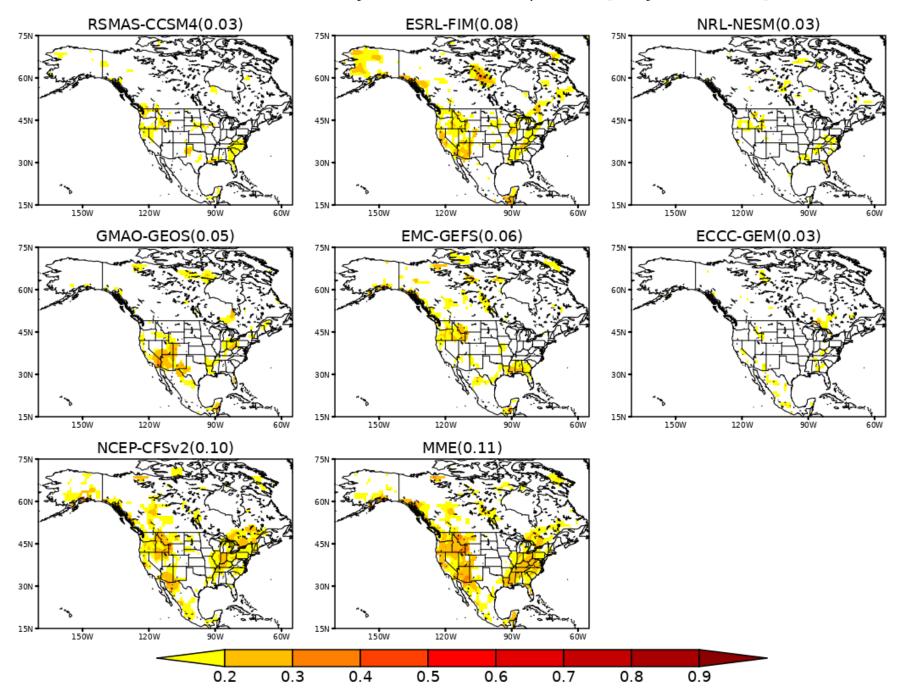
SubX Week 3 Anomaly Correlation 2m Temperature [NDJ 1999-2014]



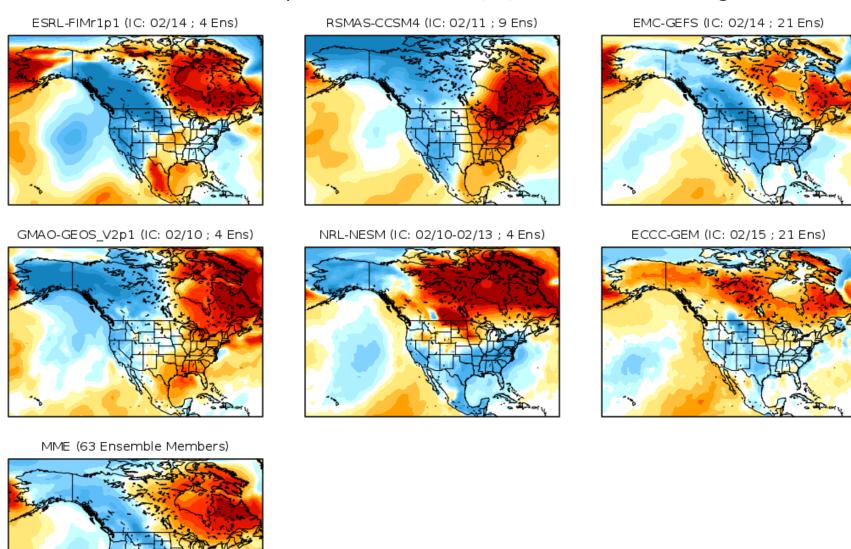
SubX Week 4 Anomaly Correlation 2m Temperature [OND 1999-2014]




SubX Week 3 Anomaly Correlation Precipitation [NDJ 1999-2014]

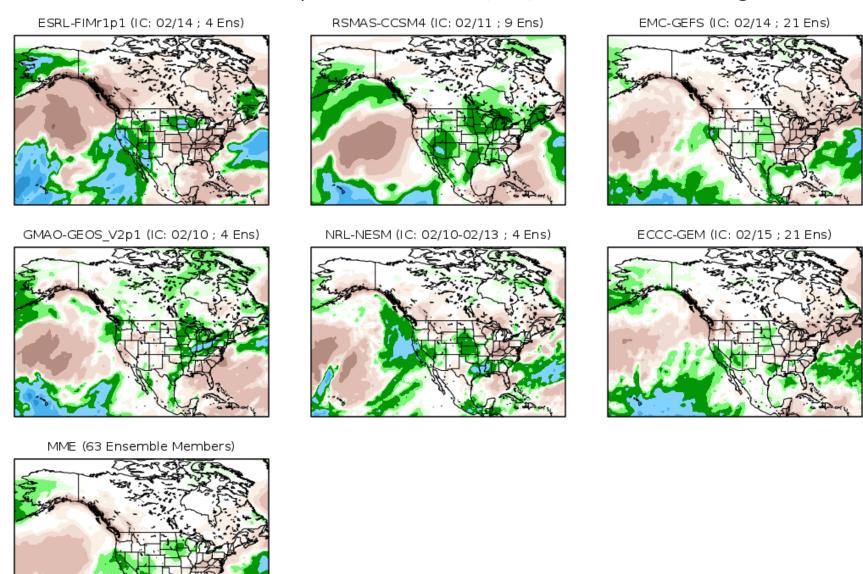


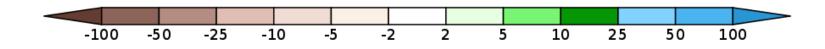
SubX Week 3-4 2m Temperature Anomalies (°C): Valid 2 weeks ending MAR 16





SubX Week 3-4 Total Precipitation Anomalies (mm): Valid 2 weeks ending MAR 16





SubX BY THE NUMBERS

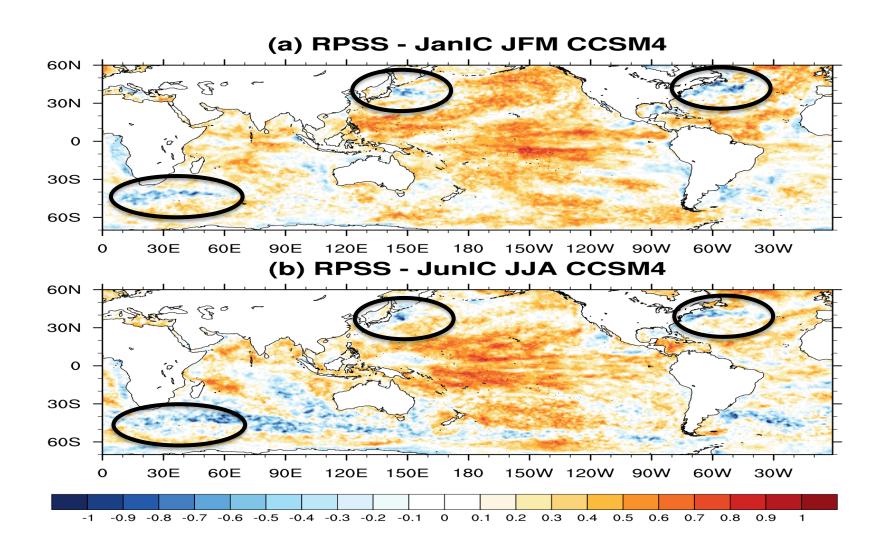
7 Global Models

1 Year of *Real-time*Forecasts

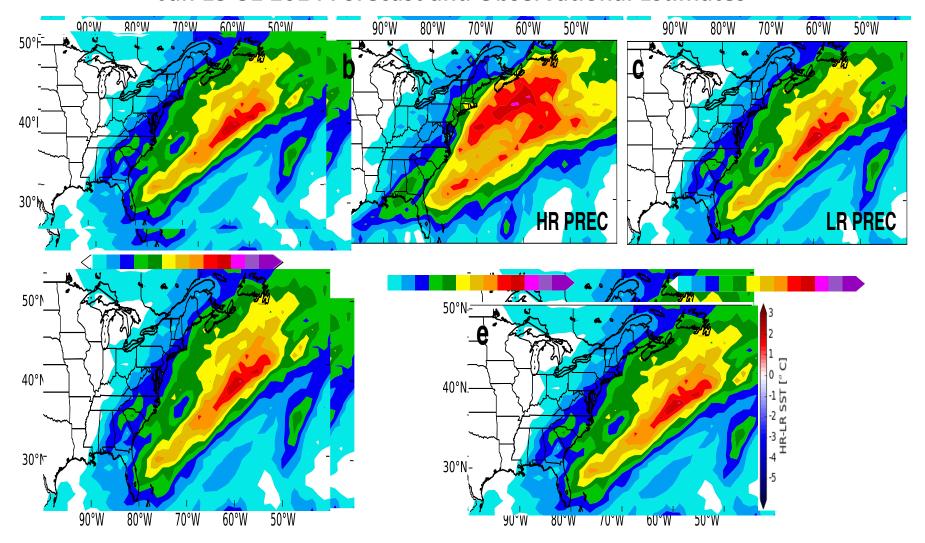
17 Years of Retrospective Forecasts

3-4 week guidance for Climate Prediction Center Outlooks

Can Resolved Ocean Eddies Improve Forecast Skill?



Improving the Week 3-4 Forecast High Spatial Resolution (0.5x0.5 Atmos, 0.1x0.1 Ocean) Forecasts Jan 15-31 2014 Forecast and Observational Estimates



Improving S2S Forecasts

